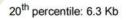
Telomere Length Testing Report "Before" Taking TeloPro®

1. Your telomere length Your median telomere length is estimated to be normal compared to Life Length's Median Telomere Length: 11.4 Kb database population. Median: 11.4 Kb 9.1 - 9.6 9.6 - 11.9 11.9 - 12.5 > 12.5 VERY SHORT SHORT NORMAL VERY LONG The ranges on this graph are dynamic and Median Telomere Length (MTL) = 11.4 ± 0.4 Kb Average Telomere Length = 13.5 Kb

Your 20th percentile / short telomeres



Your 20th percentile is estimated to be normal compared to Life Length's database population.



The ranges on this graph are dynamic and based on your age.

3. Your estimated biological age

Estimated Biological Age: 46.5 years old Chronological Age: 50.6 years old

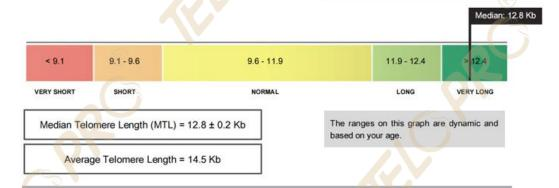
www.lifelength.com | info@lifelength.com

Telomere Length Testing Report "After" Taking TeloPro® For 9 Months

1. Your telomere length

Median Telomere Length: 12.8 Kb


Your median telomere length is estimated to be very long compared to Life Length's database population.



Your 20th percentile / short telomeres

20th percentile: 7.5 Kb

Your 20th percentile is estimated to be long compared to Life Length's database population.



The ranges on this graph are dynamic and based on your age.

3. Your estimated biological age

Estimated Biological Age: <39.2 years old Chronological Age: 51.8 years old

(Out of range data is indicated by < or >)

www.lifelength.com | info@lifelength.com

4

Compare "Before" With "After" Telomere Length Testing Report After Taking TeloPro® For 9 Months, Biological Age Is 7.3 Years Younger

TAT TEST	Gender	Median Length	Average Length	20% Short Telomeres	Biological Age	Conclusion
"Before"	Male	11.4Kb	13.5Kb	6.3Kb	46.5	OK-
"After"	Male	12.8Kb	14.5Kb	7.5Kb	39.2	7.3 Years Younger

